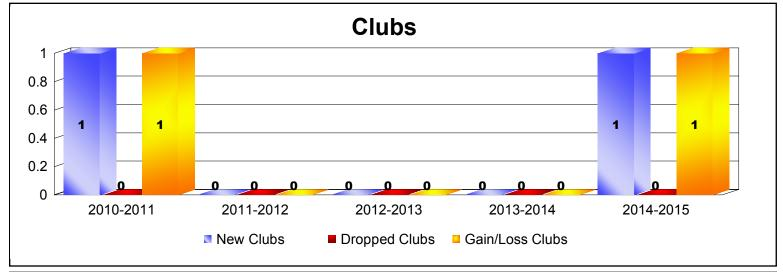
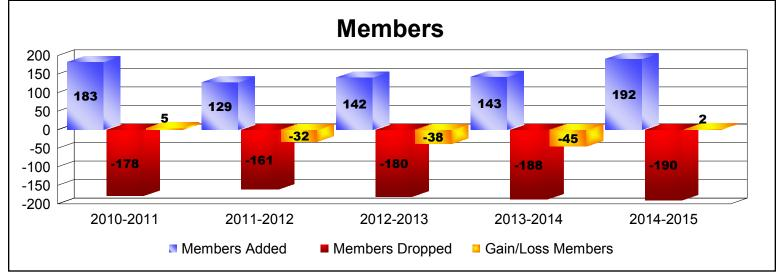
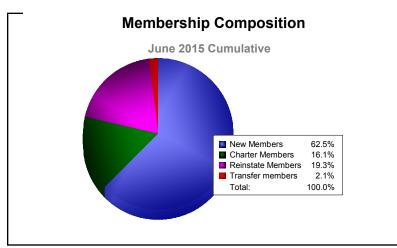
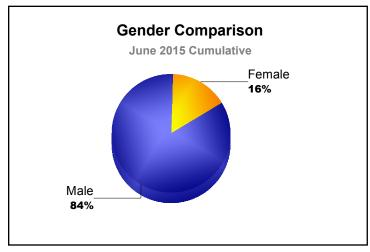
District 1 M As of June 2015 Cumulative

Year	New Clubs	Dropped Clubs	Gain/ Loss Clubs	New Members	Charter Members	Reinstate Members	Transfer Members	Total Member Added	Total Members Dropped	Gain/ Loss Members
2010-2011	1	0	1	148	24	10	1	183	-178	5
2011-2012	0	0	0	127	0	2	0	129	-161	-32
2012-2013	0	0	0	131	0	1	10	142	-180	-38
2013-2014	0	0	0	128	0	9	6	143	-188	-45
2014-2015	1	0	1	120	31	37	4	192	-190	2
Average	0	0	0	131	11	12	4	158	-179	-22









MBR0065 Page 1 of 1 7/23/2015 9:11:26AM